WILLIAM BEYE ELEM SCHOOL

Q 230 N CUYLER AVE OAK PARK, IL 60302 2301 (708) 524-3070

Grades: K-5 District: OAK PARK ESD 97 Principal: Mr.Jonathan Ellwanger Superintendent: Dr.Carol Kelley



average class

size

94%

teacher

retention

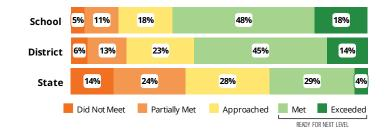
407

students

State Avg.

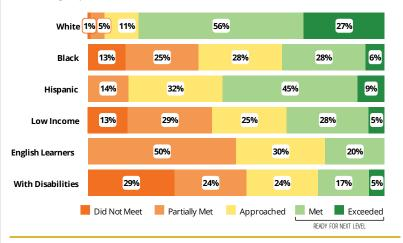
Academic Success

Elementary All Illinois students in grades 3-8 take the PARCC assessment each year. High school students take the SAT in Math and English Language Arts.



Success by Student Group

This display shows PARCC performance levels for each student group. No data is shown for groups with fewer than 10 students.



Student Characteristics

White	53%
Black	26%
Hispanic	5%
Asian	5%
American Indian	0%
Two or More Races	11%
Pacific Islander	0%

Low Income 27% English Learners 3% With Disabilities 14% Homeless 2%

School Environment



Less Effective Leaders

Do principals and teachers implement a shared vision for success?

Less Collaborative Teachers

Do teachers collaborate to promote professional growth?

_ Ambitious Instruction

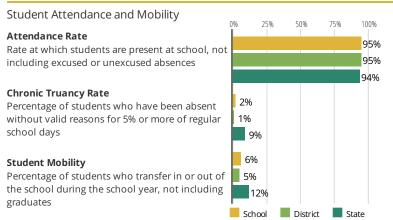
Are the classes challenging and engaging?

Supportive Environment

Is the school safe, demanding, and supportive?

More Involved Families

Does the entire staff build strong external relationships?



WILLIAM BEYE ELEM SCHOOL

School Highlights

Academic Courses

At Beye School we believe we are called to instill, inspire and ensure these BeyeProducts of learning for each and every one of our students: Scholarship • Artisanship • Citizenship • Leadership • Fellowship

Career Development Courses and Programs

Physical Education, Heath and Wellness

All students have physical education twice a week and health topics taught by the PE and homeroom teachers.

Athletics

Other Programs and Activities

Architecture Adventure, Art Start, Band, Beye Discovery, BeyePASS Tutoring, Chess Club, Chorus, Drama Club, Enrichment on Demand, Geared Up, Gospel Choir, Green Club, Hephzibah, Jazz Band, Junior Great Books, Orchestra, Right at School, Science Alliance, Spelling Bee

School Personnel Resources

Paraprofessional, School Social Worker, Special Education Teacher, Speech Language Pathologist-non teaching

School Awards

Environmental Hero Award, VOP Fitzsimmons Award for Excellence in Public Health

Facilities

District Finance

Instructional Spending per Pupil includes only the activities directly dealing with the teaching of students or the interaction between teachers and students.



Operational Spending per Pupil includes all costs for overall operations in this school's district, including Instructional Spending, but excluding summer school, adult education, capital expenditures, and long-term debt payments.



Educator Measures

This school has had **1 principal(s)** over the past 6 years. In the last three years, an average of **94% of teachers** return to this school each year.

FOR MORE INFORMATION

Visit <u>IllinoisReportCard.com</u> to see additional details about each item of information for this school. There you will find charts spanning multiple years, detailed explanations, resources, more of the school's programs and activities, and powerful tools that let you dig deeper into data.

Most of this data has been collected by ISBE from school districts through data systems. Some information, such as the School Highlights, is entered directly by principals and can be updated throughout the year.