## **GWENDOLYN BROOKS MIDDLE SCHOOL**

**Q** 325 S KENILWORTH AVE OAK PARK, IL 60302 3597 **☎** (708) 524-3050

Grades: 6-8 District: OAK PARK ESD 97

27%

1%

14%

2%

Principal: Ms.April Capuder Superintendent: Dr.Carol Kelley



24

average class

size

91%

teacher

retention

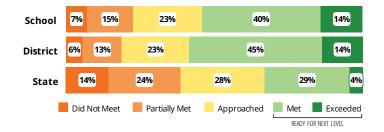
954

students

State Avg.

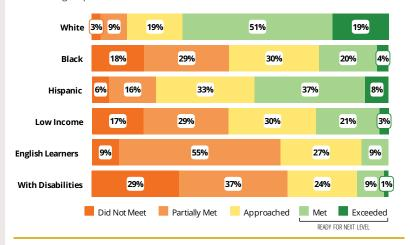
#### **Academic Success**

Middle All Illinois students in grades 3-8 take the PARCC assessment each year. High school students take the SAT in Math and English Language Arts.



### Success by Student Group

This display shows PARCC performance levels for each student group. No data is shown for groups with fewer than 10 students.



Low Income

Homeless

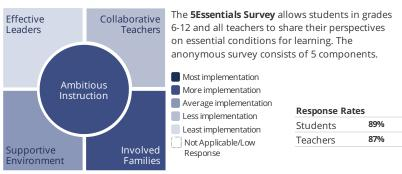
**English Learners** 

With Disabilities

#### Student Characteristics

White	52%
Black	27%
Hispanic	5%
Asian	5%
American Indian	0%
Two or More Races	12%
Pacific Islander	0%

## School Environment



## Least Effective Leaders

Do principals and teachers implement a shared vision for success?

## Less Collaborative Teachers

Do teachers collaborate to promote professional growth?

## More Ambitious Instruction

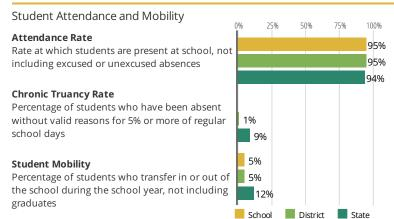
Are the classes challenging and engaging?

## Average Supportive Environment

Is the school safe, demanding, and supportive?

## More Involved Families

Does the entire staff build strong external relationships?



## **GWENDOLYN BROOKS MIDDLE SCHOOL**

### School Highlights

#### **Academic Courses**

Art History, Band, Choir, French I-III, Guitar, Home Economics/Family and Consumer Science, Local History, Newspaper/Yearbook, Orchestra, Spanish I-III, Theater

### **Career Development Courses and Programs**

#### areer Development Courses and Frograms

# Athletics

Boy's Basketball, Boy's Track & Field, Boy's Volleyball, Girl's Basketball, Girl's Cross Country, Girl's Track & Field

#### Other Programs and Activities

**Physical Education, Heath and Wellness** 

Drama/Theatre, Homework Club, Student Council/Government, Writer's Workshop, Yearbook Club

Health Education Courses, Nutrition, Weight Lifting/Toning

#### **School Personnel Resources**

Bilingual Education Teacher, School Nurse, School Psychologist, School Social Worker, Special Education Teacher, Speech Language Pathologist-non teaching

#### School Awards Facilities

### FOR MORE INFORMATION

Visit <u>IllinoisReportCard.com</u> to see additional details about each item of information for this school. There you will find charts spanning multiple years, detailed explanations, resources, more of the school's programs and activities, and powerful tools that let you dig deeper into data.

Most of this data has been collected by ISBE from school districts through data systems. Some information, such as the School Highlights, is entered directly by principals and can be updated throughout the year.

#### District Finance

**Instructional Spending per Pupil** includes only the activities directly dealing with the teaching of students or the interaction between teachers and students.

	2012	2013	2014	\$8.5k —	
District	\$7,759	\$7,716	\$7,512	* \$8.0k — \$7.5k —	•—• <u>•</u>
State	\$6,974	\$7,094	\$7,419	\$7.0k — \$6.5k —	•—•

**Operational Spending per Pupil** includes all costs for overall operations in this school's district, including Instructional Spending, but excluding summer school, adult education, capital expenditures, and long-term debt payments.



#### **Educator Measures**

This school has had **2 principal(s)** over the past 6 years. In the last three years, an average of **91% of teachers** return to this school each year.