

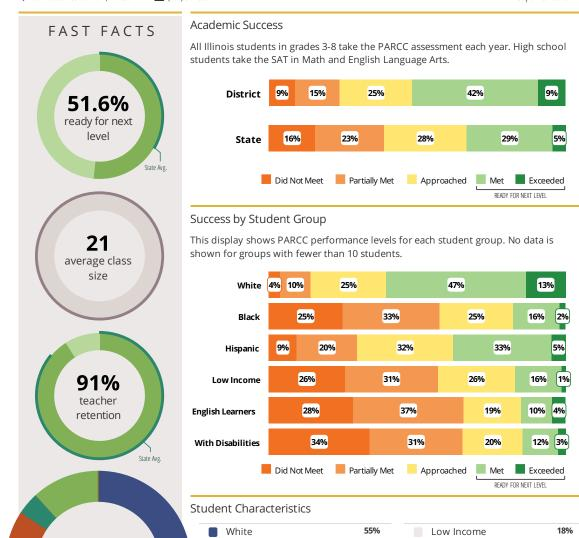
# OAK PARK ESD 97

5,972

students

Q 260 Madison St Oak Park, IL 60302 4112 (708) 524-3000

Grades: P-8
Superintendent: Dr.Carol Kelley



Black

Hispanic

American Indian

Two or More Races
Pacific Islander

Asian

19%

12%

4%

0%

12%

0%

**English Learners** 

With Disabilities

Homeless

2%

15%

1%

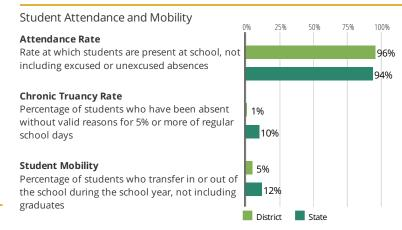
#### District Finance

**Instructional Spending per Pupil** includes only the activities directly dealing with the teaching of students or the interaction between teachers and students.



**Operational Spending per Pupil** includes all costs for overall operations in this district, including Instructional Spending, but excluding summer school, adult education, capital expenditures, and long-term debt payments.

	2013	2014	2015	\$14.0k
District	\$12,514	\$12,963	\$13,924	- \$13.0k
State	\$12,045	\$12,521	\$12,821	\$13.0k



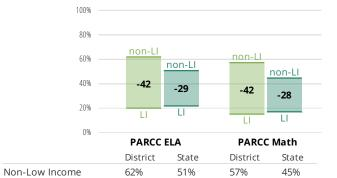
## OAK PARK ESD 97

#### Schools in District

School Name	Grades	% Ready for Next Level	School Name		% Ready for Next Level
GWENDOLYN BROOKS MIDDLE SCHOOL	6-8	43.2%	LONGFELLOW ELEM SCHOOL	P-5	62.4%
PERCY JULIAN MIDDLE SCHOOL	6-8	48.2%	OLIVER W HOLMES ELEM SCHOOL	K-5	58.2%
ABRAHAM LINCOLN ELEM SCHOOL	K-5	50.4%	WHITTIER ELEM SCHOOL	P-5	56.9%
HORACE MANN ELEM SCHOOL	K-5	61.3%	WILLIAM BEYE ELEM SCHOOL	K-5	59.3%
IRVING ELEM SCHOOL	K-5	50.1%	WILLIAM HATCH ELEM SCHOOL	P-5	59.8%

#### Achievement Gap

Achievement gaps display the differences in academic performance between student groups. The display below shows the gap in readiness for the next level between low income (LI) students and non-low income (non-LI) students on the PARCC assessment for both English Language Arts (ELA) and Math.



22%

-29

15%

-42

17%

-28

### **Educator Measures**

Low Income

Gap

This district has had an average of **2 principal(s)** at the same school over the past 6 years. District wide in the last three years, an average of **91% of teachers** return to the same school each year.

20%

-42

### FOR MORE INFORMATION

Visit <u>IllinoisReportCard.com</u> to see additional details about each item of information for this school. There you will find charts spanning multiple years, detailed explanations, resources, more of the school's programs and activities, and powerful tools that let you dig deeper into data.

Most of this data has been collected by ISBE from school districts through data systems. Some information, such as the School Highlights, is entered directly by principals and can be updated throughout the year.