•

OLIVER W HOLMES ELEM SCHOOL

9 508 N KENILWORTH AVE OAK PARK, IL 60302 1612 (708) 524-3100

Grades: K-5 District: OAK PARK ESD 97

19%

7%

15%

5%

Principal: Ms.Christine Zelaya Superintendent: Dr.Carol Kelley



20

average class

size

86%

teacher

retention

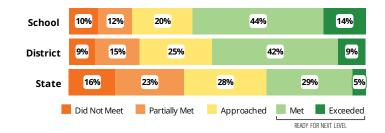
582

students

State Avg.

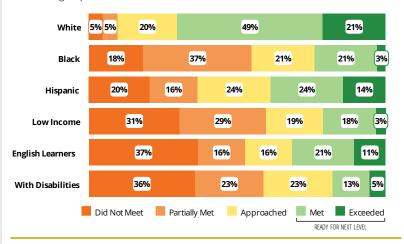
Academic Success

Elementary All Illinois students in grades 3-8 take the PARCC assessment each year. High school students take the SAT in Math and English Language Arts.



Success by Student Group

This display shows PARCC performance levels for each student group. No data is shown for groups with fewer than 10 students.



Low Income

Homeless

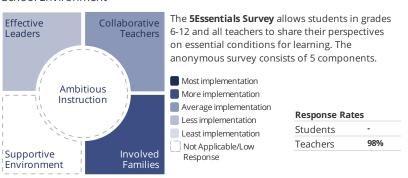
English Learners

With Disabilities

Student Characteristics

	White	47%	
	Black	19%	
	Hispanic	13%	
	Asian	7%	
	American Indian	0%	
	Two or More Races	13%	
	Pacific Islander	0%	

School Environment



Less Effective Leaders

Do principals and teachers implement a shared vision for success?

Average Collaborative Teachers

Do teachers collaborate to promote professional growth?

_ Ambitious Instruction

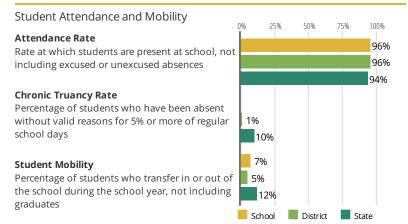
Are the classes challenging and engaging?

Supportive Environment

Is the school safe, demanding, and supportive?

More Involved Families

Does the entire staff build strong external relationships?



OLIVER W HOLMES ELEM SCHOOL

School Highlights

Academic Courses

Band, Choir, Gifted and Talented Programs, Junior Great Books, Orchestra, Spanish Conversation and Culture, Title 1 Programs

Career Development Courses and Programs

Physical Education, Heath and Wellness

Athletics

Other Programs and Activities

After School Care, Best Buddies, Chess Club, Chorus, Family Nights, Mentoring Program, Parent Associations, Power of Partnerships, Student Council/Government, Tutoring Program, Yearbook Club, Yearbook Club

School Personnel Resources

Bilingual Education Teacher, Librarian/Media Specialist, Reading Specialist, School Nurse, School Psychologist, School Social Worker, Special Education Teacher, Speech Language Pathologist-non teaching, Student Support Specialist, Technology Specialist

School Awards

Green Award

Facilities

FOR MORE INFORMATION

Visit <u>IllinoisReportCard.com</u> to see additional details about each item of information for this school. There you will find charts spanning multiple years, detailed explanations, resources, more of the school's programs and activities, and powerful tools that let you dig deeper into data.

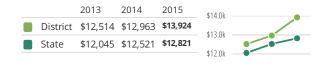
Most of this data has been collected by ISBE from school districts through data systems. Some information, such as the School Highlights, is entered directly by principals and can be updated throughout the year.

District Finance

Instructional Spending per Pupil includes only the activities directly dealing with the teaching of students or the interaction between teachers and students.



Operational Spending per Pupil includes all costs for overall operations in this school's district, including Instructional Spending, but excluding summer school, adult education, capital expenditures, and long-term debt payments.



Educator Measures

This school has had **2 principal(s)** over the past 6 years. In the last three years, an average of **86% of teachers** return to this school each year.