# IRVING ELEM SCHOOL

● 1125 S CUYLER AVE OAK PARK, IL 60304 2203 (708) 524-3090

Grades: K-5 District: OAK PARK ESD 97 Principal: John Hodge Superintendent: Dr.Carol Kelley



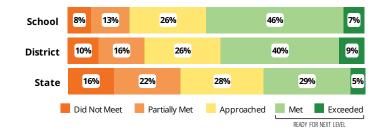
average class

size

87%



Elementary All Illinois students in grades 3-8 take the PARCC assessment each year. High school students take the SAT in Math and English Language Arts.



# Success by Student Group

White

Black

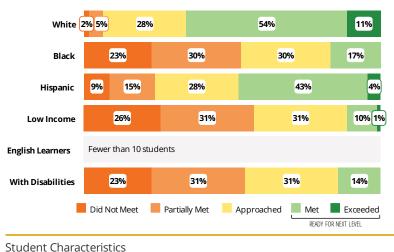
Hispanic

American Indian

Two or More Races Pacific Islander

Asian

This display shows PARCC performance levels for each student group. No data is shown for groups with fewer than 10 students.



51%

20%

14%

3%

0%

12%

0%

Low Income

Homeless

**English Learners** 

With Disabilities

# School Environment

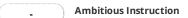


#### **Effective Leaders** Average

Do principals and teachers implement a shared vision for success?

#### **Collaborative Teachers** Average

Do teachers collaborate to promote professional growth?



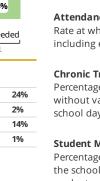
Are the classes challenging and engaging?

# **Supportive Environment**

Is the school safe, demanding, and supportive?

#### **Involved Families** Most

Does the entire staff build strong external relationships?



# Student Attendance and Mobility **Attendance Rate**

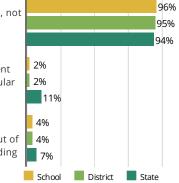
Rate at which students are present at school, not including excused or unexcused absences

# **Chronic Truancy Rate**

Percentage of students who have been absent without valid reasons for 5% or more of regular school days

# **Student Mobility**

Percentage of students who transfer in or out of the school during the school year, not including graduates

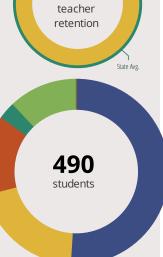


50%

75%

100%

25%



# IRVING ELEM SCHOOL

# School Highlights

### **Academic Courses**

Our goal is to prepare students to take honors and AP courses at the high school level. Art, Bilingual Programs/Courses, Character Counts, College Exploration, Peer Mentors, Socratic Seminars, Summer School, Supplemental Educational Services (SES) Tutoring, and Title 1 Programs are offered.

Irving offers both physical education and health classes. Irving

Challenge, and the Chicago Fire Soccer Team school program.

participates in the Healthy Schools Program, the 2013 Bears Play 60

## **Career Development Courses and Programs**

Irving hosts an annual career day for students. Students learn about college & careers in a small group setting. 8th grade students take an annual trip to a state college to learn more about how to access careers through post-secondary education.

# Athletics

Boy's Baseball, Boy's Soccer, Boy's Volleyball, Cheerleading, Girl's Basketball, Girl's Soccer, and Girl's Volleyball are offered for students in grades 5 - 8.

### Other Programs and Activities

**Physical Education, Heath and Wellness** 

9th Grade Transition, Chess, Girl Scouts, IMSA, Poetry, PTO, Student Council, Tutoring, & Young Authors. Irving partners with United Methodist Church for 3rd grade tutoring, WCMI for Teacher Development, Westlake Hospital for Healthy Taste Tests, and Comcast Cares Day.

#### School Personnel Resources

Pre-Kindergarten Teacher, Reading Teacher, School Social Worker, Special Education Teacher, Speech Language Pathology Teacher

## **School Awards**

Village of Maywood Proclamation, February 2013

## **Facilities**

## FOR MORE INFORMATION

Visit <u>IllinoisReportCard.com</u> to see additional details about each item of information for this school. There you will find charts spanning multiple years, detailed explanations, resources, more of the school's programs and activities, and powerful tools that let you dig deeper into data.

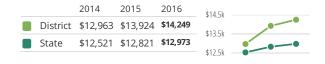
Most of this data has been collected by ISBE from school districts through data systems. Some information, such as the School Highlights, is entered directly by principals and can be updated throughout the year.

### District Finance

**Instructional Spending per Pupil** includes only the activities directly dealing with the teaching of students or the interaction between teachers and students.



**Operational Spending per Pupil** includes all costs for overall operations in this school's district, including Instructional Spending, but excluding summer school, adult education, capital expenditures, and long-term debt payments.



### **Educator Measures**

This school has had **1 principal(s)** over the past 6 years. In the last three years, an average of **87% of teachers** return to this school each year.