# WHITTIER ELEM SCHOOL

Grades: P-5 District: OAK PARK ESD 97 Principal: Mr.Scott Kasik Superintendent: Dr.Carol Kelley



20

average class

size

93%

teacher

retention

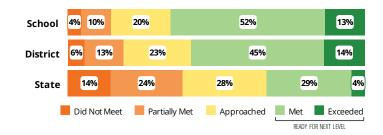
388

students

State Avg.

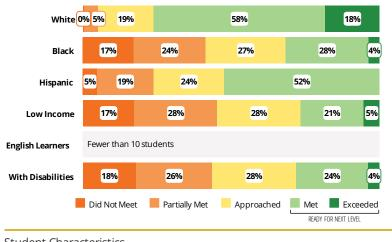
#### **Academic Success**

Elementary All Illinois students in grades 3-8 take the PARCC assessment each year. High school students take the SAT in Math and English Language Arts.



## Success by Student Group

This display shows PARCC performance levels for each student group. No data is shown for groups with fewer than 10 students.



### **Student Characteristics**

White	56%	Low Income	24%
Black	25%	English Learners	3%
Hispanic	7%	With Disabilities	21%
Asian	4%	Homeless	3%
American Indian	0%		
Two or More Races	8%		
Pacific Islander	0%		

### School Environment



#### **Effective Leaders** Average

Do principals and teachers implement a shared vision for success?

#### **Collaborative Teachers** Average

Do teachers collaborate to promote professional growth?

# **Ambitious Instruction**

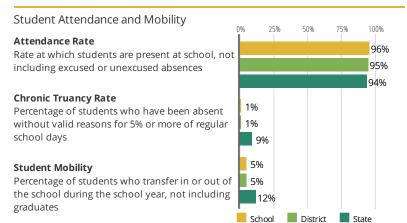
Are the classes challenging and engaging?

# **Supportive Environment**

Is the school safe, demanding, and supportive?

#### **Involved Families** More

Does the entire staff build strong external relationships?



# WHITTIER ELEM SCHOOL

## School Highlights

#### **Academic Courses**

Band, Choir, Gifted and Talented Programs, Math, grades 3-5, Recorder Club, 4th-5th, Spanish 90 minutes for K-2nd, 30 minutes for 3rd-5th, Summer School, Theater, Title 1 Programs, WISE/BRAVO classes, WISE/Junior Engineers, K-3rd, WISE/Kids Clay, K-5th, WISE/Shake it up Dance, 1st-5th, WISE/Ukes! 1st-3rd, WISE/Video Gaming

## **Career Development Courses and Programs**

### **Physical Education, Heath and Wellness**

Early PE for 4th and 5th graders, WISE Floor Hockey/Dodgeball, 3rd-5th, WISE Legacy Sports, 3rd-5th, WISE Multi-Sport Madness, K-2nd, WISE Yoga Kids, K-5th

## Athletics

### Other Programs and Activities

After School Care, Chess Club, Environmental Club, Hephzibah on-site program, Odyssey of the Mind, Parent Associations, Reading Clubs, WISE Kitchen Wizards. K-5th

#### School Personnel Resources

Bilingual Education Teacher, School Psychologist, School Social Worker, Special Education Teacher, Speech Language Pathologist-non teaching

## District Finance

**Instructional Spending per Pupil** includes only the activities directly dealing with the teaching of students or the interaction between teachers and students.



**Operational Spending per Pupil** includes all costs for overall operations in this school's district, including Instructional Spending, but excluding summer school, adult education, capital expenditures, and long-term debt payments.

	2012	2013	2014	\$13.5k	
District	\$12,969	\$12,514	\$12,963	\$13.0k \$12.5k	
State	\$11,842	\$12,045	\$12,521	\$12.0k \$11.5k	•—•

#### **Educator Measures**

This school has had **2 principal(s)** over the past 6 years. In the last three years, an average of **93% of teachers** return to this school each year.

**School Awards** 

**Facilities** 

### FOR MORE INFORMATION

Visit <u>IllinoisReportCard.com</u> to see additional details about each item of information for this school. There you will find charts spanning multiple years, detailed explanations, resources, more of the school's programs and activities, and powerful tools that let you dig deeper into data.

Most of this data has been collected by ISBE from school districts through data systems. Some information, such as the School Highlights, is entered directly by principals and can be updated throughout the year.